# Prescription Monitoring Program Advisory Council State of Louisiana

### October 26, 2016

### <u>MINUTES</u>

A meeting of the Louisiana Prescription Monitoring Program (PMP) Advisory Council scheduled to meet on Wednesday, October 26, 2016 at the office of the Louisiana Board of Pharmacy, 3388 Brentwood Drive in Baton Rouge, Louisiana 70809, convened at 1:09 p.m. to consider the following:

### AGENDA

- 1. Call to Order
- 2. Quorum Call
- 3. Call for Additional Agenda Items & Adoption of Agenda
- 4. Consideration of Minutes from Prior Meeting July 13, 2016
- 5. Opportunity for Public Comment
- 6. Review of Program Operation
- 9. Calendar Notes
- 10. Adjourn

Advisory Council representatives/designees present: Carl Aron (LABP) chaired the meeting. Also present were Rep. Dustin Miller (La. House – Speaker), Christine Peck (La. Senate-Chair H&W), Dr. Cecilia Mouton (LSBME), Arthur Hickham, Jr. (LSBD), Cindi York (LSBN), Jennifer Marusak (LSMS), Crystal Carter (LPA), Nick Cahanin (NACDS), Cheryl Golden (DEA), Maj. Layne Barnum (LSP), Col. Peter Tufaro (LASA), Andre Stolier (LIPA), and Bud Courson (LAMP).

<u>Others present</u>: Malcolm Broussard (LABP), Joe Fontenot (LABP) Lindsey Schultz (LABP), Carlos Finalet (LABP), Ben Orlando (LPA), Randal Johnson (LIPA), Amanda Trapp (La. Senate H & W), Steve Spires (Governor's office), Caitlyn Fitzgerald (DEA), Dr. Flip Roberts (LHA), Erin Conner (LSBD), Erin Robichaux (NACDS), and Kim Paul (Univ. of FL).

#### Call for Additional Agenda Items & Adoption of Agenda

Agenda Adopted, No additional agenda items introduced.

#### Consideration of Minutes from July 13, 2016 Meeting

Minutes were approved by consensus with no corrections.

#### **Opportunity for Public Comment**

No public comments.

#### **Review of Program Operation**

Joe Fontenot, Assistant Executive Director, presented the following statistical information and provided printouts on all information: [Data is current through September 30, 2016]

Number of Eligible Prescription Transactions Reported to the PMP by Calendar Year ending 09/30/2016:

(Total Number Reported Since Program Inception: 102,537,101)								
2012 2013 2014 2015 2016								
Total # Reported	12,989,950	13,032,083	13,020,364	12,403,123	9,040,301			

Prescribers, Pharmacists, and Delegates – Applications Processed in the Third Quarter 2016 (2016Q3): (Total Number of Applications Processed in Calendar Year 2016 ending 9/30/2016 – 1.262)

(Total Number of Applications Processed in Calendar Year 2016 ending 9/30/2016 = 1,262)								
Prescribers Pharmacists Prescriber-Delegates Pharmacist-Delegates Pharmacist-Pharmacist-Pharmacist-Pharmacist-Pharmacist-Pharmacist-Pha								
Applications Processed in 2016Q3	220	102	144	43				

### **PMP Advisory Council - Meeting Minutes**

October 26, 2016 Page 2

(Total Number of Applications Processed Since Program Inception: 12,342)								
Prescribers Pharmacists Prescriber-Delegates Pharmacist-Delega								
2012	574	494	NA	NA				
2013	640	509	NA	NA				
2014	1,093	466	473	143				
2015	958	418	709	236				
2016 (Q1,2,3)	570	324	255	113				

<u>Prescribers, Pharmacists, and Delegates – Applications Processed by Calendar Year ending 09/30/2016:</u> (Total Number of Applications Processed Since Program Inception: 12,342)

Prescriber, Pharmacist, & Delegate Searches by Quarter in Calendar Year 2016:

(10	(Total Number of Searches in Calendar Year 2016 Ending 9/30/2016 = 2,169,707)							
		Prescribers	Prescriber- Delegates	Pharmacists	Pharmacist-Delegates			
20	016Q1	305,298	102,079	279,391	17,130			
20	016Q2	302,851	110,854	272,838	18,785			
20	016Q3	326,138	139,006	271,090	22,556			
20	016Q4							

Prescriber, Pharmacist, & Delegate Searches by Calendar Year ending 9/30/2016: (Total Number of Searches Since Program Inception Ending 9/30/2016 = 9.644.578)

	Prescribers	Prescriber- Delegates	Pharmacists	Pharmacist-Delegates			
2012	650,514	NA	212,754	NA			
2013	842,139	NA	382,204	NA			
2014	942,733	26,993	456,568	3,954			
2015	1,178,446	269,147	1,015,496	51,285			
2016 (Q1,2,3)	934,287	351,939	823,319	58,471			

Access and Utilizations Rates for 2016Q3

PMP Role Title - Healthcare Provider	Eligible for PMP Access	Approved for PMP Access	Actual # of Users Performing Searches During Q3 2016	Search Count by Actual Users During Q3 2016
Physician (MD, DO)	12,342	4272 (35%)	2,070	269,096 (35.46%)
Nurse Practitioner (APRN)	2,377	1165 (49%)	706	45,871 (6.04%)
Dentist (DDS)	2,107	526 (25%)	161	1,465 (0.19%)
Physician Assistant (PA)	640	247 (39%)	142	7,938 (1.05%)
Optometrist (OD)	337	13 (4%)	0	0
Podiatrist (DPM)	150	33 (22%)	12	127 (0.02%)
Medical Psychologist (MP)	85	58 (68%)	28	1,641 (0.22%)
Prescriber's Delegate - Unlicensed	NA	1,422	675	139,006 (18.32%)
Pharmacist (PST)	8,587	3554 (41%)	2,243	271,090 (35.73%)
Pharmacist's Delegate - Unlicensed	NA	467	225	22,556 (2.97%)
Totals	26,625	11,757	6,262	758,790

October 26, 2016 Page 3

#### PMP Access and Utilization Rates

Mr. Fontenot reviewed the table on PMP "Access and Utilization Rates" for the third quarter of 2016. Mr. Fontenot mentioned the growing national trend of state mandates for access and use of state Prescription Monitoring Programs and reviewed the current Louisiana law which mandates use under particular circumstances. The Council briefly discussed the topic and made no recommendations.

### Board and Regulatory Agencies – Number of Searches and Requests

(Total Number of Searches and Requests since Inception ending 09/30/2016 = 10,840)							
Calendar Year	2012	2013	2014	2015	2016 (Q1,2,3)		
Number of Searches/Request	1,584	1,364	1,675	1,477	894		

#### Law Enforcement Requests

(Total Number of Requests since Inception ending 09/30/2016 = 7,565)								
Calendar Year	2012	2013	2014	2015	2016 (Q1,2,3)			
Number of Requests	845	1,150	1,224	1,011	536			

### Top Ranking CDS by Label Name

2013	Drug Name		Total Units Dispensed	2015	Drug Name	Number of RXs	Total Units Dispensed
	HYDROCODON-ACETAMINOPHN 10-500	853,416	58,549,294		HYDROCODON-ACETAMINOPHN 10-325	1,134,284	85,692,900
	TRAMADOL HCL 50 MG TABLET	765,440	52,645,565		TRAMADOL HCL 50 MG TABLET	939,808	64,608,114
	ZOLPIDEM TARTRATE 10 MG TABLET	611,493	18,844,825		HYDROCODON-ACETAMINOPH 7.5-325	599,864	26,098,294
	HYDROCODON-ACETAMINOPH 7.5-500	503,602	19,435,355		HYDROCODON-ACETAMINOPHEN 5-325	551,317	18,432,786
	HYDROCODON-ACETAMINOPHEN 5-500	460,105	14,821,532		ZOLPIDEM TARTRATE 10 MG TABLET	512,297	16,049,100
	HYDROCODON-ACETAMINOPHN 10-325	444,618	32,776,638		ALPRAZOLAM 0.5 MG TABLET	416,972	22,514,399
	ALPRAZOLAM 0.5 MG TABLET	443,306	23,845,024		OXYCODONE-ACETAMINOPHEN 10-	329,285	26,347,048
	ALPRAZOLAM 1 MG TABLET	325,623	20,685,013		ALPRAZOLAM 1 MG TABLET	303,200	19,385,621
	CARISOPRODOL 350 MG TABLET	320,099	21,833,430	1	CLONAZEPAM 1 MG TABLET	264,126	14,859,779
	CLONAZEPAM 1 MG TABLET	261,320	14,447,060	1	CLONAZEPAM 0.5 MG TABLET	258,410	12,966,657

2014	Drug Name	Number of RXs	Total Units Dispensed
	HYDROCODON-ACETAMINOPHN 10-325	1,270,652	91,205,954
	TRAMADOL HCL 50 MG TABLET	900,872	60,641,816
	HYDROCODON-ACETAMINOPH 7.5-325	708,467	29,507,180
	HYDROCODON-ACETAMINOPHEN 5-325	616,995	19,932,033
	ZOLPIDEM TARTRATE 10 MG TABLET	526,666	16,493,087
	ALPRAZOLAM 0.5 MG TABLET	416,194	22,424,375
	ALPRAZOLAM 1 MG TABLET	303,529	19,330,194
	OXYCODONE-ACETAMINOPHEN 10-	268,583	21,420,793
	CLONAZEPAM 0.5 MG TABLET	253,289	12,559,739
	CLONAZEPAM 1 MG TABLET	252,646	14,018,210

2016	Drug Name	Number of RXs	Total Units Dispensed
Ending	HYDROCODON-ACETAMINOPHN 10-325	849,532	63,605,429
9/30)	TRAMADOL HCL 50 MG TABLET	723,517	48,887,421
	HYDROCODON-ACETAMINOPH 7.5-325	447,684	19,029,199
	HYDROCODON-ACETAMINOPHEN 5-325	426,937	13,708,456
	ZOLPIDEM TARTRATE 10 MG TABLET	382,398	12,041,067
	ALPRAZOLAM 0.5 MG TABLET	323,595	17,493,666
	OXYCODONE-ACETAMINOPHEN 10-	277,810	22,370,668
	ALPRAZOLAM 1 MG TABLET	235,350	15,044,508
	CLONAZEPAM 1 MG TABLET	207,480	11,727,568
	CLONAZEPAM 0.5 MG TABLET	204,983	10,325,673

Top Ranking Opioid Prescriptions by Primary Ingredient – Number of **Prescriptions** by Calendar Year (Ending 9/30/2016)

	2010	2011	2012	2013	2014	2015	2016	
Hydrocodone Prescriptions	2.94 m	3.20 m	3.41 m	3.37 m	2.91 m	2.47 m	1.85 m	
Tramadol Prescriptions	0.24 m	0.75 m	0.70 m	0.83 m	0.96 m	1.00 m	0.76 m	
Oxycodone Prescriptions	0.63 m	0.68 m	0.74 m	0.78 m	0.79 m	0.88 m	0.71 m	

### **PMP Advisory Council - Meeting Minutes**

October 26, 2016 Page 4

### Top Ranking Opioid Prescriptions by Primary Ingredient -

Numbers of Units by Calendar Year (Ending 9/30/2016)

	2010	2011	2012	2013	2014	2015	2016
Hydrocodone Prescriptions	176.02 m	189.75 m	205.77 m	204.44 m	173.93 m	153.47 m	112.78 m
Tramadol Prescriptions	15.47 m	48.69 m	47.02 m	56.40 m	64.15 m	67.62 m	51.00 m
Oxycodone Prescriptions	41.31 m	45.21 m	50.82 m	55.74 m	56.44 m	63.43 m	51.02 m

PMP InterConnect and Gateway Statistics for the 3<sup>rd</sup> Quarter of 2016 See attached for statistical handouts

Mr. Fontenot informed the Council that the states of Texas, Tennessee, South Dakota, North Dakota, Massachusetts, and Kansas were added to the choices available for interstate PMP data searches through PMP InterConnect by prescribers and dispensers bringing the total to 10 states.

#### **Calendar Notes**

2017 tentative meeting dates are: January 11, April 12, July 12, and October 11

#### Adjournment

With no business remaining, the Council adjourned at 2:20 p.m.

I certify that the foregoing are true and accurate minutes.

Malcolm J. Broussard Executive Director Louisiana Board of Pharmacy

Prepared by: Lindsey Schultz, Administrative Assistant, Louisiana Board of Pharmacy

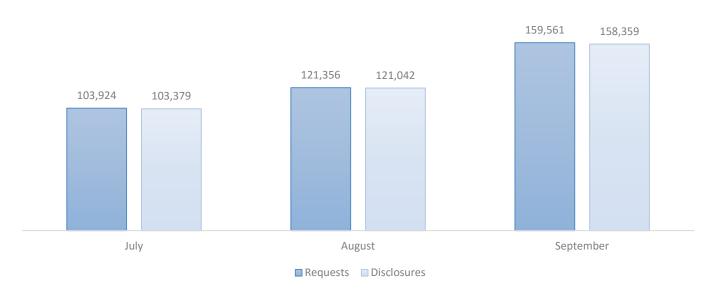


# July 2016 - September 2016

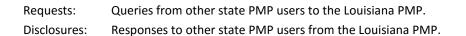
### PMP Requests from Louisiana to other States

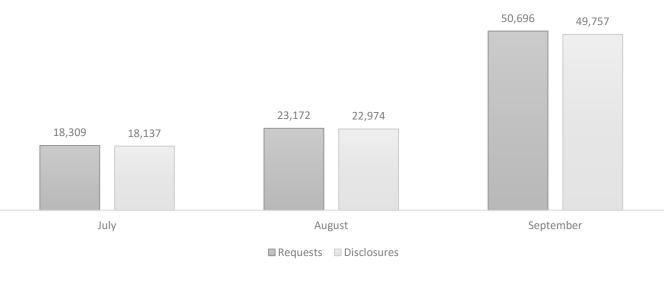
Requests: Queries from Louisiana PMP users to other states.

Disclosures: Responses from other state PMPs to Louisiana PMP users.



### PMP Requests to Louisiana from other States







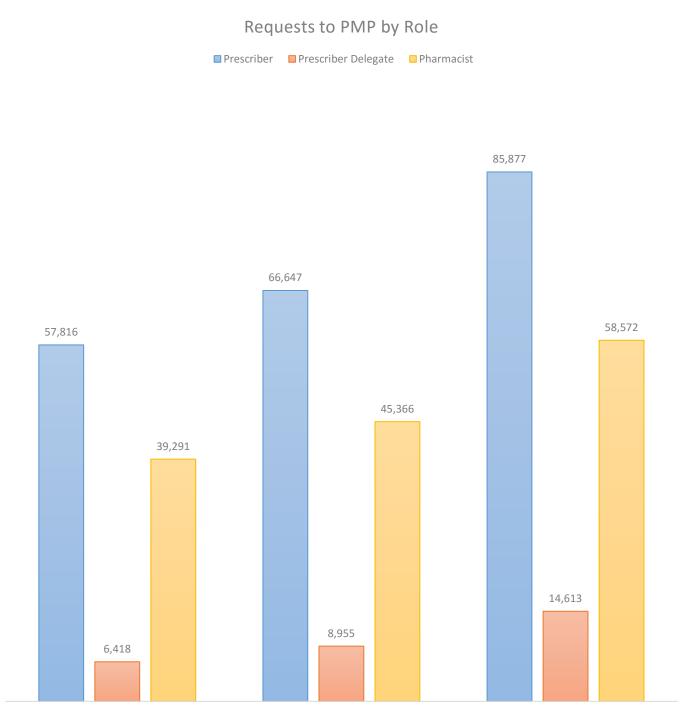
Danna Droz, JD, RPh Prescription Monitoring Program Liaison ddroz@nabp.net; 847-391-4508





# July 2016 - September 2016

# PMP Requests from other States to Louisiana



August

July



Danna Droz, JD, RPh Prescription Monitoring Program Liaison ddroz@nabp.net; 847-391-4508

Carl Flansbaum, RPh. Director of Clinical Solutions and Government Affairs cflansbaum@appriss.com; 502-815-5550



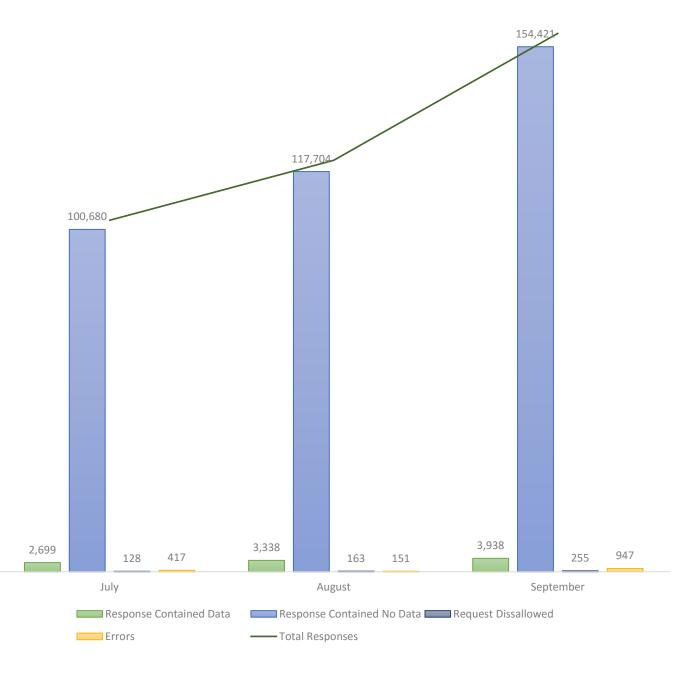
September



# July 2016 - September 2016

# PMP Requests from Louisiana to other States

Responses to PMP Requests by Response Type





Danna Droz, JD, RPh Prescription Monitoring Program Liaison ddroz@nabp.net; 847-391-4508

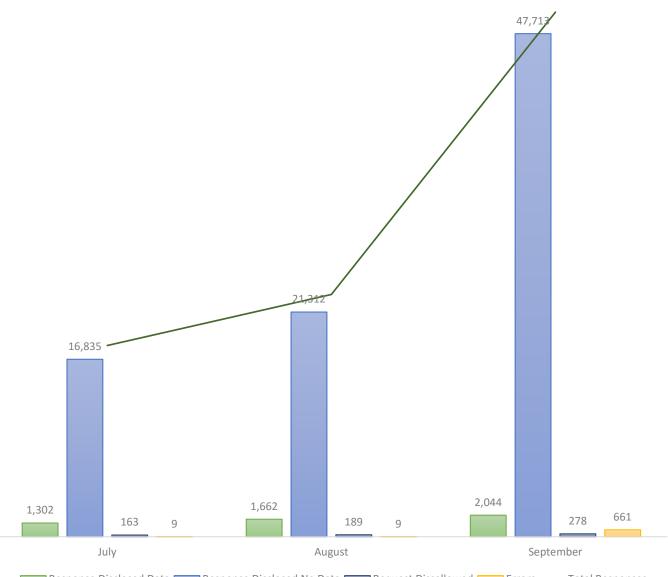




# July 2016 - September 2016

# PMP Requests to Louisiana from other States

Responses to PMP Requests by Response Type



Response Disclosed Data Response Disclosed No Data Request Dissallowed Errors ----- Total Responses



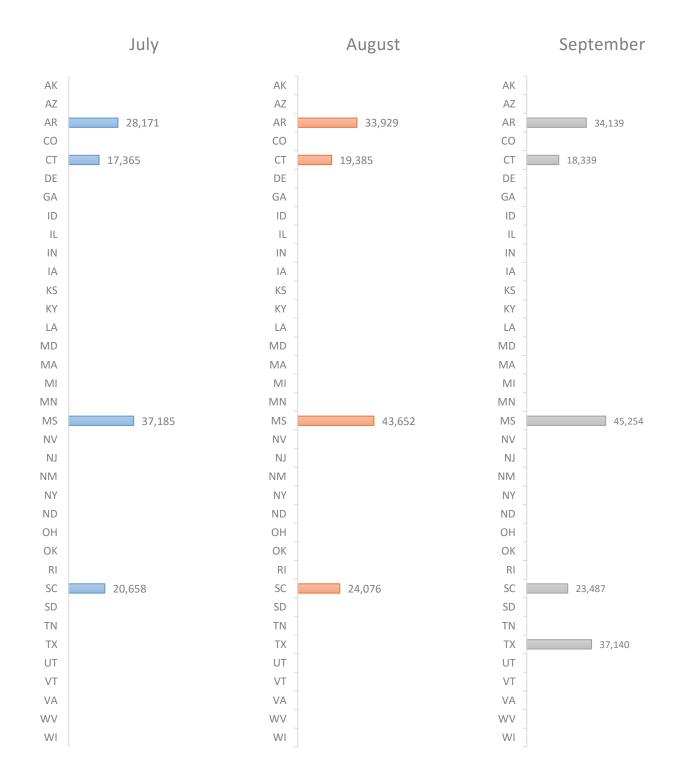
Danna Droz, JD, RPh Prescription Monitoring Program Liaison ddroz@nabp.net; 847-391-4508





# July 2016 - September 2016

### Interstate PMP Request Responses (Disclosures) from other States to Louisiana





Danna Droz, JD, RPh Prescription Monitoring Program Liaison ddroz@nabp.net; 847-391-4508





# July 2016 - September 2016

### Interstate PMP Request Responses (Disclosures) from Louisiana to other States

	July		August	September
AK		AK	АК	
AZ		AZ	AZ	
AR		AR	<b>2</b> ,560 AR	2,372
CO		СО	СО	
СТ	254	СТ	216 CT	292
DE		DE	DE	
GA		GA	GA	
ID		ID	ID	
IL		IL	IL	
IN		IN	IN	
IA		IA	IA	
KS		KS	KS	
KY		KY	KY	
LA		LA	LA	
MD		ИD	MD	
MA	1	ЛА	MA	
MI		MI	MI	
MN		ЛN	MN	
MS		VIS	19,302 MS	18,898
NV		NV	NV	
NJ		NJ	NJ	
NM		IM	0 NM	0
NY		NY	NY	
ND		ND	ND	
ОН		ОН	OH	
ОК		ОК	ОК	
RI		RI	RI	
				889
SD		SD	SD	
TN		TN	TN	
TX		TX	ТХ	27,306
UT		UT	UT	
VT VA		VT	VT VA	
WV		VA NV	VA WV	
WI		WI	WI	



Danna Droz, JD, RPh Prescription Monitoring Program Liaison ddroz@nabp.net; 847-391-4508

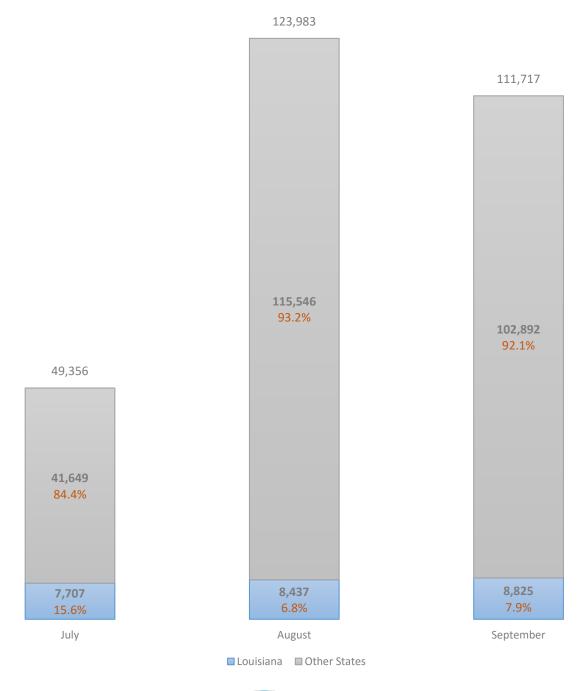




PMP - Health Care Systems Integration: (Louisiana)

# July 2016 - September 2016

All PMP Requests via PMP-Gateway Integrations





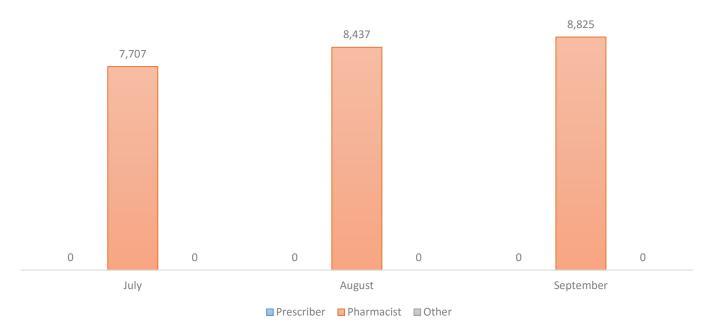
10401 Linn Station Road Suite 200 / Louisville, KY 40223



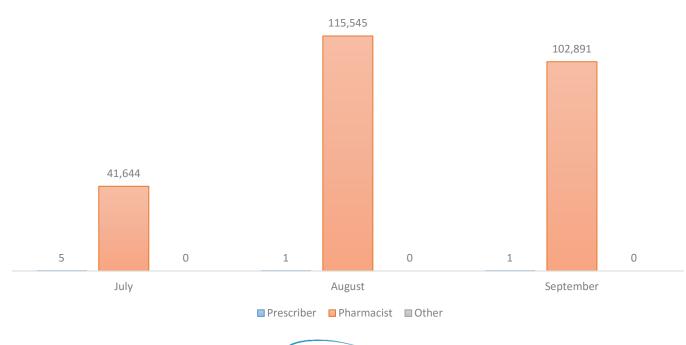
PMP - Health Care Systems Integration: (Louisiana)

# July 2016 - September 2016

PMP-Gateway Requests (Intra-State) by Role



### PMP-Gateway Requests from other States by Role





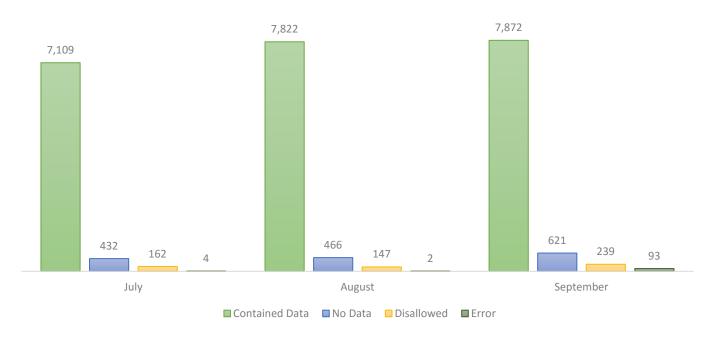
10401 Linn Station Road Suite 200 / Louisville, KY 40223



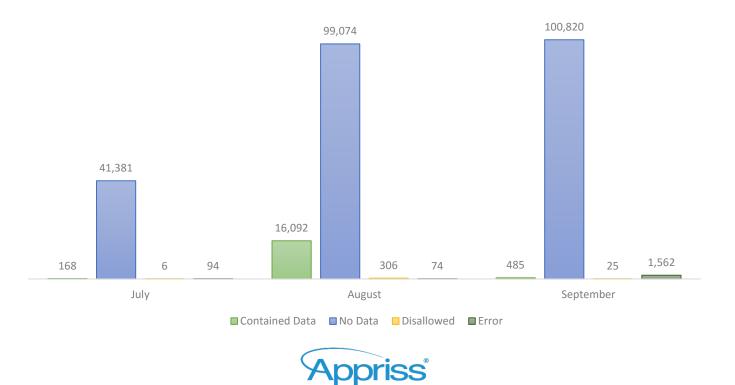
PMP - Health Care Systems Integration: (Louisiana)

# July 2016 - September 2016

Responses to Intra-State PMP-Gateway Requests by Response Type



Responses to PMP-Gateway Requests from other States by Response Type



10401 Linn Station Road Suite 200 / Louisville, KY 40223